


Our most popular door styles

For the full range visit our door designer... door-designer.co.uk/safeguard



Why SafeGuard?

SafeGuard composite doors are one of the UK's leading brands of residential doors, manufactured and assembled using only the best of components, you can rest assured these hand built doors are amongst the best available.

Exceptional Durability

High impact resistant glass reinforced polyester (GRP) skin that will maintain its pristine appearance.

Stunning Aesthetics

The woodgrain finish was developed from oak tree grain. You'll also find the same woodgrain effect and moulding design on the slim glazing cassette, giving a seamless and authentic finish.

Low Maintenance

Everything about our GRP composite door is designed to be easy to maintain - simply wipe clean with warm

Read about door maintenance on page 51.

Excellent Weatherproofing

With water resistant polymer composite rails, our doors will keep the weather at bay and will stay looking great for longer.

Unparalleled Security

Our GRP composite doors offer enhanced security thanks to its rigid polymer sub-frame, high density insulated core and high impact resistant GRP skin. Rest assured that our doors are tried, tested and trusted, keeping you and your family safe.

See our hardware ranges on page 46 - 49.

Triple Glazed Glass

Our triple glazed, laminated as standard insulated glass units encapsulate the decorative glazing between two panes of clear glass, protecting it and making it easy to

Read more about our glass on page 22.

(1) Superb Sound Insulation

With a weighted noise reduction of 31 decibels it means you can be sure your new door will keep outside noise to a minimum.

See more technical information on page 50.





Alnwick











Alnwick Door in Duck Egg with Trieste Glass Alnwick Door in Mouse Grey with Kara Green Glass



Alnwick Door in Steel Blue with Aspen Glass

Choose the Alnwick...

The twin top glazing adds sophistication to this already classic design whilst maintaining privacy and that feeling of security. For that ultimate feeling of security why not choose the Alnwick Solid with its six featured panels offering a safe and secure feeling to any home.





Glass



Andorra Zinc or Brass Caming.



Aspen



Edwardian



Glass with Zinc or Brass Caming. Red/Blue/Green/Grey - Zinc only.



Lunna



Monza




Palma





Scotia
Zinc or Brass Caming.



Sierra



Trieste



Valentia

Bowes











Bowes Door in Ruby Red with Palma Glass



Bowes Door in Anthracite with Trieste Glass

Let us inspire you with our selection of Standard and Prestige colours.

Specially chosen for you.

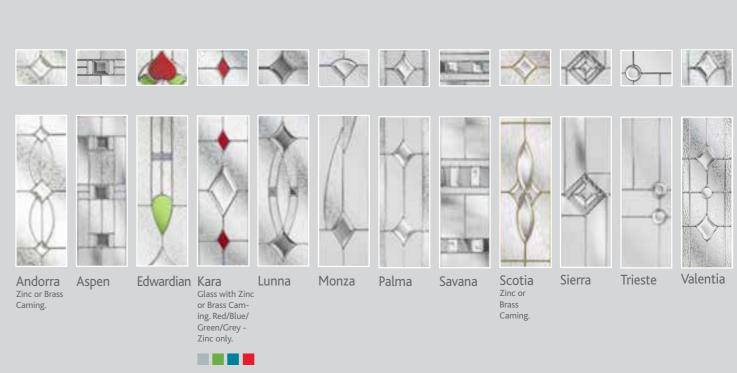
Available on any of our Traditional and Contemporary doors (see pages 44 - 45 for the full colour range).







Glass



Balmoral | Caernarfon | Rochester









A SafeGuard composite

than a traditional timber

composite door fact!

door or a solid timber core

door is more energy efficient



Look out for the A - C indicative energy ratings. Read more on page 5.



Caernarfon Door in White with Savana Glass

Glass



ed for guidance only as the limitations in the printing process may mean that colours vary from those illustrate

Edinburgh







Safe and Secure

against 'intruder attack'. Read more on page 48 - 49!



Edinburgh Door in Ruby Red with Kara Grey Glass



Edinburgh Door in Chartwell with Lunna Glass



All SafeGuard composite doors are fitted with a top quality multipoint locking system as standard and have been tested under stringent independent conditions against 'intruder attack'.







Edinburgh Door in Sable with Sierra Glass

Glass



Andorra
Zinc or Brass Caming.



Aspen



Edwardian



Kara
Glass with Zinc or Brass Caming. Red/
Blue/Green/Grey - Zinc only.



Lunna



Monza



Palma



Savana



Scotia Zinc or Brass Caming.



Sierra



Trieste



Valentia

Colours shown should be used for guidance only as the limitations in the printing process may mean that colours vary from those illustrated.

Leeds





Leeds Door in Black with Monza Glass



Leeds Door in Signal Violet with Valentia Glass



Leeds Door in Chartwell with Scotia Brass Glass

19% More

thermally efficient than a 48mm solid timber core composite door.

17% More

thermally efficient than a 44mm traditional timber panelled door.



Leeds Door in Distant Blue with Aspen Glass

Glass









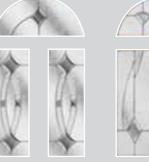


Edwardian






Glass with Zinc or Brass Caming. Red/Blue/Green/ Grey - Zinc only.









Palma



Savana



Scotia



Sierra



Trieste



Valentia

Colours shown should be used for guidance only as the limitations in the printing process may mean that colours vary from those illustrated.

Conwy









Hailes Door in Anthracite with Kara Brass Glass

Conwy Door in Silk Grey with Conwy Door in Ruby Red with Palma

An enclosed mini-blind is the perfect solution for controlling light in your home.

The blind and mechanism are totally enclosed between two panes of glass, therefore completely protected from potential damage and dust. Controlled using a tab rather than a traditional cord, means they are completely safe for use around children.






Conwy Door in White with Mini Blind

Glass



Andorra Zinc or Brass Caming.



Aspen



Edwardian



Kara Glass with Zinc or Brass Caming. Red/Blue/Green/ Grey - Zinc only.



Lunna



Monza



Palma




Savana



Scotia Zinc or Brass Caming.



Sierra




Trieste



Valentia

Durham













Durham Door in Colza Yellow with Sierra Glass

Durham Door in Signal Violet with Scotia Glass

Visit our door designer to configure your perfect door style...

door-designer.co.uk/safeguard





Durham Door in Mouse Grey with Kara Blue Glass

Glass



Andorra Zinc or Brass Caming.




Aspen



Edwardian







Monza



Palma



Scotia Zinc or Brass Caming.

Sierra




Trieste



Valentia

lld be used for guidance only as the limitations in the printing process may mean that colours vary from those illustrated

Pembroke













Pembroke Door in Light Grey with Monza Glass

Hardware manufactured to the highest of standards.

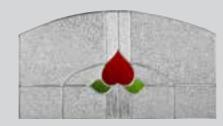
View the range on pages 46 - 49

Craftsman not available in Gold Oak or Rosewood Stains. Please see page 45.

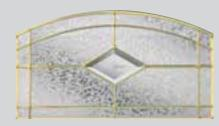
Glass



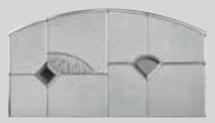
Aspen




Edwardian



Kara Brass Caming.



Monza



Palma

Glass Collection



The ultimate finishing touch for your door...

12 stunning styles of glazing

Triple glazed


The encapsulated decorative pane means the design stays looking beautiful for longer

Easy to maintain, no bevels or cames to clean

6.8mm Laminated glass for extra security




Andorra Brass or Zinc



Kara Brass, Zinc or Zinc colours







Monza



Palma

Edwardian



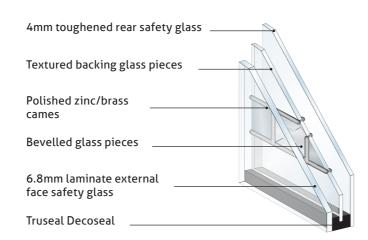


Valentia

Glass Construction

Features and benefits:

- Decorative triple glazing
- Protected from dust and weathering, easy to clean and stays looking good for longer
- Tested and CE marked
- 6.8mm glass laminated as standard on triple glazing





Scotia Brass or Zinc



Sierra



Trieste

Elder









der Door in Mouse Grey th Aspen Glass Elder Door in Ruby Red with Palma Glass



rith Elder Door in Chartwell with Scotia Brass Glass

Exclusively decorative glass range designed to enhance your door

The decorative glass design is encapsulated between two clear panes, one laminated and one toughened. Not only does this strengthen the panel, it also protects it from dust, making it exceptionally easy to clean.



Elder Door in Anthracite Grey with Monza Glass

Glass



Andorra
Zinc or Brass Caming.

Palma



Aspen

Savana



Edwardian



Kara
Glass with Zinc or Brass
Caming. Red/Blue/Green/
Grey - Zinc only.



Lunna



Monza



Sierra



Trieste



Valer

Colours shown should be used for guidance only as the limitations in the printing process may mean that colours vary from those illustrated.

Scotia

Zinc or Brass Caming.

Holly











Holly Door in Distant Blue with Lunna Glass

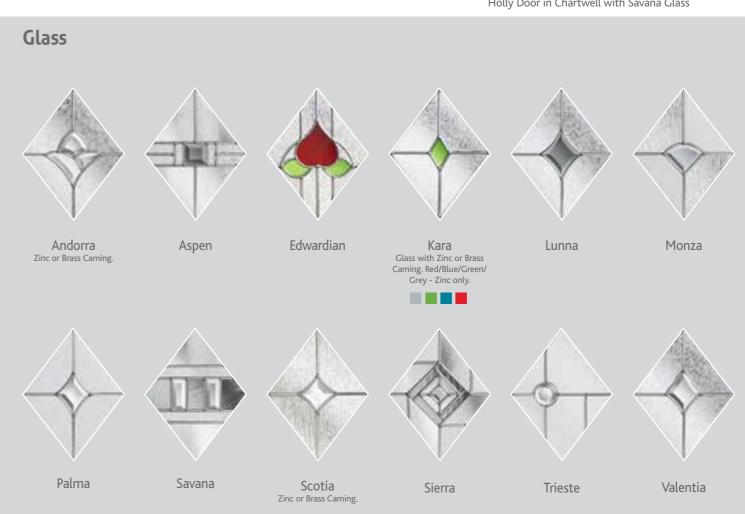
Holly Door in Mouse Grey with Edwardian Glass

All SafeGuard doors offer high quality protection for your home...

As well as beauty that's much more than skin deep. The richly grained finish is extremely durable, with a look and feel of traditional timber door – but requires only minimal maintenance.



Holly Door in Chartwell with Savana Glass



should be used for guidance only as the limitations in the printing process may mean that colours vary from those illustrated.

Beech











Beech Door in Light Grey with Trieste Glass

For the ultimate finishing touch choose from one of our extensive decorative glass ranges

From traditional to modern styles, the choice is vast. We offer triple glazed units for high performance heat and sound insulation.





Beech Door in Steel Blue with Aspen Glass

Glass



Andorra Zinc or Brass Caming.






Kara Glass with Zinc or Brass Caming. Red/Blue/Green/Grey - Zinc only.




Lunna



Palma



Scotia Zinc or Brass Caming.



Sierra



Trieste

Stable Doors









Haydock Door in Red with Lunna Glass



Epsom Door in Chartwell with Trieste Glass



Kempton Door in Mouse Grey with Valentia Glass

Designed to give a traditional look to a high-performance GRP door product.

SafeGuard stable doors look great as either a front or rear entrance and will give you plenty of ventilation when needed.

For more glass options, see page 24 - 29



City Collection

Our City Collection doors are an eagerly anticipated addition to our already popular contemporary range.

Five on-trend grooved door styles that are sure to make a statement on your home.

Featured is the Rome door in Anthracite Grey, with Stainless hardware.

To bespoke your design visit our door designer... door-designer.co.uk/safeguard





City Collection

These modern doors will flood light into your home and give your house a fantastic kerb appeal. The glazing can be located centrally, or to the left or right the choice is yours.

Shown Left is the Milan door, in Mouse Grey with Radiant glass, and Stainless hardware.

More configurations available online...

door-designer.co.uk/safeguard

Porto Door in Green



Rome Door in Traffic Grey A



Vienna Door in Sable With Aspen glass

Configurations



Nice



Not available in Gold Oak or Rosewood Stains. Please see page 45.

Configurations





Milan Door in Purple Violet with Canvas Glass



Athens Door in Red Violet

Not available in Gold Oak or Rosewood Stains. Please see page 45.

Somerton

has five glazing apertures that form a curve around the handle side of the door.

Shown here is our Somerton door style, with Glacier glass in Anthracite Grey. Featuring stainless hardware.

Flush doors: Somerton | Curved glass

To bespoke your design visit our door designer... door-designer.co.uk/safeguard





Morton

door-designer.co.uk/safeguard

















Lunna



Aspen



Monza



Sierra



Configurations



Somerton

Configurations



Morton

Burton



Arundel

Didcot




Stroud





Odessa





Andorra





Aspen

Monza



Trieste







Breeze

Bloom

Eye

Sleek and minimal this door design, creates a lasting statement. Available in three configurations.

The Eye door is shown here in Signal Violet, with Canvas glazing and stainless hardware.

Flush doors

Wark | Central glass Eye | Hinge aligned Peil | Handle aligned

To bespoke your design visit our door designer... door-designer.co.uk/safeguard





Skipton A modern design that creates lots of personality. Plus choose from the statement glass to

This Skipton door is shown with Eclipse glass, in Mouse Grey, featuring Brass hardware.

Flush doors: Skipton | Central glass

Planked doors: Banbury | Central glass

our door designer... door-designer.co.uk/safeguard



Canvas







Configurations










Configurations





Lunna, Aspen, Palma and Scotia Glass patterns are not guaranteed to run through.



Orford

A great door design that lends itself to any type of property.

Available on a flush or planked door.

The Orford door is shown here with Kara Clear glass in Azure Blue and stainless hardware.

Flush doors:


Orford | Central glass Barnard | Hinge aligned Lincoln | Handle aligned

Planked doors:

Painswick | Central glass Dursley | Hinge aligned Kemble | Handle aligned

To bespoke your design visit our door designer... door-designer.co.uk/safeguard





Etal


A three panelled style to let in just the right amount of natural light but also provide privacy with a decorative glass design.

Flush doors: Etal | Central glass

our door designer... door-designer.co.uk/safeguard







Aspen


Kara Glass with Zinc or Brass Savana Caming. Red/Blue/ Green/Grey - Zinc only.











Configurations



Orford

Painswick



Lincoln

Kemble







Dursley

Configurations







Andorra Zinc or Brass Caming.



Aspen


Sierra



Glass with Zinc or Brass Caming. Red/Blue/Green/ Grey - Zinc only.



Trieste





Valentia

Scotia

Zinc or Brass Caming.

Astley

A great door design that lends itself to any type of property.

Featured right is our Astley door style in Ultramarine Blue with Nevis glass and stainless hardware.

Flush doors:

Astley | Central glass Pickering | Hinge aligned Rufus | Handle aligned

To bespoke your design visit our door designer... door-designer.co.uk/safeguard

Matrix

Nevis





Solid Doors

A solid door provides perfect privacy and security for your home. Choose a bespoke colour to make it your own. Plus, our solid doors are highly energy efficient - it's one of the best choices you can make.

Willow door in Sable with stainless hardware.

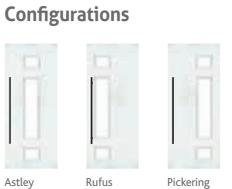
To bespoke your design visit our door designer... door-designer.co.uk/safeguard

Kara Blue

Andorra

Sierra

Trieste





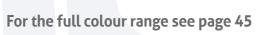
Rear Doors

Security for your property does not just rely on just your front entrance door. Your side and rear doors are equally as important.

Safeguard supply a range of rear door options that come with the same class leading security as the front entrance door, but in styles more in keeping with that elevation of your home. These are some of the most popular designs.

hese are some of the most popular designs.

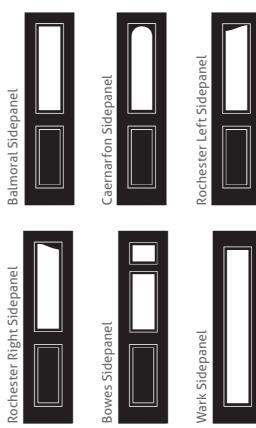






Sidelights

SafeGuard side panels have been designed to perfectly replicate the adjacent door and give your home the wow factor when installed.





Obscure Glass

We have various obscure glass options available, please ask your installer for more information.















Prestige Colour Range



The door leaf is available in any RAL colour.

Distinction

Black Brown

- Colours are only as accurate as the printing process allows.
- Due to the hand staining and painting process, no colour match can be guaranteed between the coloured door leaf and the door frame.

RAL 3020

Traffic Red



* Pembroke and City collection door styles are not available in gold oak or Rosewood.

RAL 1021

Colza Yellow

RAL 4008

Signal Violet

Hardware

No door is complete without some stunning hardware to finish it off. Our hardware is manufactured to internationally recognised standards, so you can be sure that every product is perfect, from how the hardware feels in your hand through to its functionality and finish.







We don't compromise on quality - each piece of hardware is engineered for enhanced strength and durability, whatever your style preference.

Surface Finishes















Hardex Graphite



Hardex

Gold

Hardex Black



Antique Black



Classic

Classic design for the modern home. Not overly fussy or fancy, our classic range offers neat, timeless style to suit any type of home.



Heritage

Complementary styling for any period home. Ideal for big oak doors, heritage buildings and old cottages. Available in Black only.









More than just Matching

At SafeGuard, we give the smallest details our full attention to ensure we deliver a perfect product on every door and window.

- Prohesion Testing - Accelerated real world testing; Salt spray, cooling, heating & respraying
- Hardex Finish -Invisible skin that creates unmatchable resilience
- Crafted Furniture - Engineered for enhanced strength and durability

ULTION ** STAYS

When the Ultion lock detects an attack, it goes into

Double Lockdown Mode™

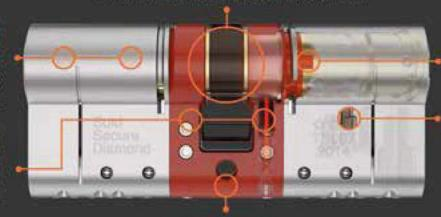
A hidden attack lock secures the mechanism

Double

Anti-Snap protection
The intruder needs to snap Ultion twice before he see's the core.

Attack locks
Lock still works from

inside after an attack



2 Part

Plug design With molybdenumstronger for longer.

20

Drill Defences

8 hardened steel rods and 2 plates in both ends.

25%

Denser than iron

The molybdenum core that houses the attack pins.

BURGLAR-PROOF YOUR DOORS

75% of intruders go through the door





39% get through the door by forcing the lock



How locks are forced



Lock Drilling

9/10 of forced locks are snapped Lock Bumping



A.

Lock Snapping Lock Picking





Protects for longer

The close keyway wipes debris off the key to stop jamming and lockouts.





We'll pay you £2000

Stars

rating.

The highest

TS007 test

If an intruder burgles your home by snapping Ultion, we'll pay you £2000

ACTIVATE FOR FREE www.ultion.co.uk

Prevent keys being copied without your permission



Every body approves.



Approved by locksmiths

Few locks survive the test designed with the Master Locksmith Association and carried out by locksmiths.





Approved by the Police

The official UK Police flagship initiative combining the principles of 'designing out crime' with physical security.





Approved by British Standards

Kitemark is the standard of excellence recognised around the world. Ultion is accredited with the highest 3 star rating.





Technical Figures

A SafeGuard GRP composite door has a wealth of facts and figures that prove its quality. The door:

- Reduces outdoor noise by an average of 31dB
- Achieves Global Warming Potential (GWP) score of less than 5
- Achieves Ozone Depletion Potential (ODP) score of zero
- The door leaf and glazing system are major components when part of a door set and have a proven ability to achieve PAS24:2016, industry's enhanced security standard, a prerequisite in attaining certification to Secured by Design a police initiative to protect against unlawful intrusion

Everything about a SafeGuard GRP composite door has been designed to enhance your home for years to come.



Care and Maintenance

To keep your door clean, prolong the life of the surface finish and protect your warranty, we recommend you wash it regularly using warm soapy water (washing up liquid is ideal) and a soft, lint-free cloth. If you live in a coastal area, in a heavily industrialised area or near a main road, you may need to clean your door more frequently.

It is important that you DO NOT use any of the following on your door:

- · Abrasive cleaners or scouring pads
- Any type of bleach or solvent (e.g. white spirit, methylated spirit, cellulose thinners, acetone or nail varnish remover)
- Any type of adhesives or tack for providing temporary protection or fixing of seasonal or other decorations etc.
- · High pressure or steam cleaners

Door Construction

Every SafeGuard GRP composite door is manufactured to the highest of standards to ensure it is strong, durable and secure. We have sold over four million doors to date, evidence of the quality and exacting specification we demand.

The door has a perimeter sub-frame of a solid, water-resistant polymer material, which is reinforced with Laminated Veneered Lumber (LVL). A thermoset GRP skin is bonded to this sub-frame and the core of the door is then filled with high density, 100% CFC-free polyurethane foam. Water resistant polymer composite rails protect the core from damage or water absorption and the high impact resistant thermoset GRP skin keeps your door looking great for longer!

The door's core is what makes it so thermally efficient and so good at reducing sound. In fact, it is the most thermally efficient door on the market, increasing your home's energy efficiency and saving you money on your energy bills.



All information in this publication is provided for guidance only and is given in good faith. SafeGuard reserve the right to alter specifications without prior notice. All images are for illustration purposes only. Due to the hand staining and painting process, no exact colour match can be guaranteed between the coloured door leaf and the matching coloured external door frame. SafeGuard have a policy of continuous improvement and reserve the right to change specification and designs at any time without notice. Please check with your installer prior to ordering to confirm availability of your specification requirements.

SafeGuard Composite Door Collection Brochure September 2021. Copyright © Distinction Doors 2021.